

Tooling Systems

Smart Damper[™] for Internal Boring



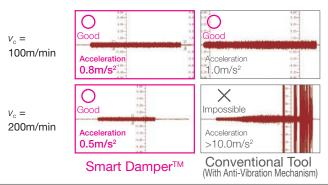


■ Features

- Adopts a special damper mechanism to suppress chattering for large diameter bars with long overhang of L/D=5 to 8.
- Replaceable heads enable a wide selection of positive and negative inserts.
- Internal coolant supply improves chip evacuation and tool life.

■ Cutting Performance

Overhang Amount 6D Vibration during Machining



Overhang Amount 9D* Surface Roughness during Machining



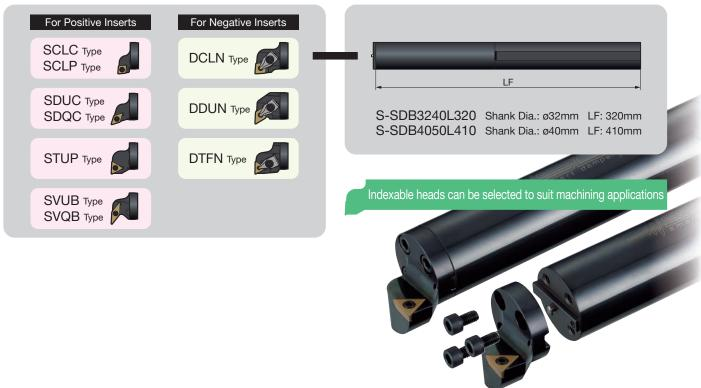
Work Material: S45C (Work Dia. ø40 up) Holder: ø32 Shank Insert: TPMT160404N-SU Cutting Conditions: f = 0.1mm/rev $a_D = 0.2$ mm Dry

*Machining performed with 9D overhang was for anti-vibration performance evaluation only; to prevent tool deflection, use up to a maximum of 8D.

■ Smart Damper[™] Combination Examples

Indexable Head





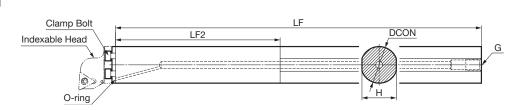
^{*}Smart Damper™ is a registered trademark of BIG DAISHOWA Co., Ltd.







Fig 1

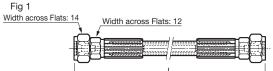


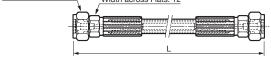
Smart Damper™ Body										Parts		Dim	ensions (mm)
		Diameter	Overall Length	I enath	Height	Shank				Clamp Bo	olt	Wrench	O-ring
Cat. No.	Stock	Biamotor	Length	Longui	rioigric	Oriariik	Indexable Head	Weight	Fia		_		0
		DCON	LF	LF2	Н	G	Group No.	(kg)	3		(N·m	S	0
												(For Hex Socket)	
S-SDB3240L320		32	320	144	30	Rc1/4	1	2.3	1	BX0510	3.0	LH040	SS020
S-SDB4050L410		40	410	170	37	Rc3/8	2	4.5	1	BX0610	5.2	LH050	SS020

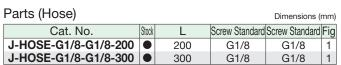
Refer to the user's manual for methods of mounting indexable heads. Indexable heads are not included with the Smart Damper™ body. Indexable Heads INDEX PA to P7 Because the anti-vibration mechanism is built in, clamping to the LF2 dimension may disrupt dampening functions.


The indexable head is not included in the weight.

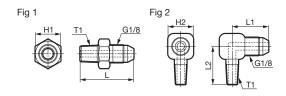
Three clamp bolts and two O-rings (including one spare) are included.





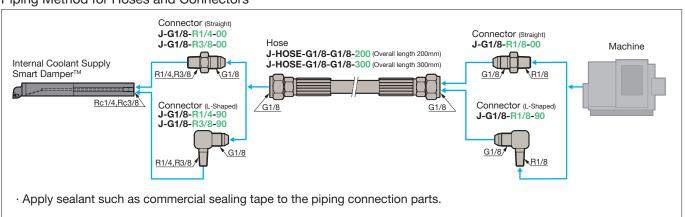






Parts (Connector) Dimensions (mm) H1 H2 Fig Cat. No. Stock Screw Standard T1 L2 Т L1 J-G1/8-R1/4-00 34 R1/4 14 1 J-G1/8-R1/8-00 R1/8 29 14 1 • J-G1/8-R3/8-00 R3/8 36 19 1 J-G1/8-R1/4-90 R1/4 22 25 17 2 2 J-G1/8-R1/8-90 R1/8 20 21 14 • 2 J-G1/8-R3/8-90 R3/8

Piping Method for Hoses and Connectors



Identification Code (Smart Damper™ Body)



Identification Code (Indexable Head)

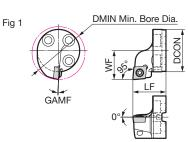
Connectors are sold separately.





Internal Boring Screw-on, Internal Coolant Supply





Indexable Heads (For Positive Inserts)

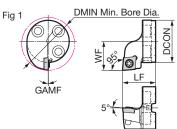
Indexable Heads (For Posi			,								Parts	Dime	ensions (mm)
	Sto	ock	Min. Bore	Diameter	Overall	Cutting Edge	Rake	Applicable Inserts	Smart		Flat Insert S	crew	Wrench
Cat. No.			Dia.	Diameter	Length	Distance	Angle		DamparTM	Fig		_	/ \$
Gat. No.	R	L	DMIN	DCON	LF	WF	GAMF	Cat. No.	Group No.	riy		(N·m)	
									INO.				(For Torx Holes)
SDB32-SCLC R/L09T3-40			40	32	25	22	-6°	CC□□09T3	1	1	BFTX0409N	3.4	TRX15
SDB40-SCLC R/L09T3-50			50	40	25	27	-2°	CCLL0913	2	1	DF I AU4U9IN	3.4	10/10

Right-handed (R) tool holders are compatible with left-handed (L) or neutral (N) inserts. Left-handed (L) tool holders are compatible with right-handed (R) or neutral (N) inserts. *Refer to Smart Damper™ body Group Nos. on P3 for applicable Smart Damper™ bodies.



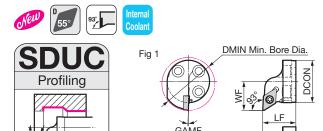
Internal Boring Screw-on, Internal Coolant Supply





Indexable Heads (For Posi			,								Parts	Dime	ensions (mm)
Cat. No.	Sto	ck L	Min. Bore Dia.	Diameter	Longui	Cutting Edge Distance	Rake Angle GAMF	Applicable Inserts Cat. No.	DomporTM		Flat Insert S	N·m	Wrench
									INO.				(For Torx Holes)
SDB32-SCLP R/L0903-40			40	32	25	22	0°	CP□□0903	1	1	BFTX0409N	3.4	TRX15
SDB40-SCLP R/L0903-50			50	40	25	27	0°	CPLL0903	2	1	BF1X0409N	3.4	IRAIS

Right-handed (R) tool holders are compatible with left-handed (L) or neutral (N) inserts. Left-handed (L) tool holders are compatible with right-handed (R) or neutral (N) inserts. *Refer to Smart Damper™ body Group Nos. on P3 for applicable Smart Damper™ bodies.

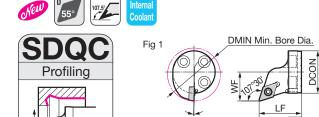


Internal Boring Screw-on, Internal Coolant Supply

Indexable Heads (For Positive Inserts)

Indexable Heads (For Posi											Parts	Dime	ensions (mm)
	Sto	ock	Min. Bore	Diameter	Overall	Cutting Edge	Rake	Applicable Inserts	Smart		Flat Insert S	crew	Wrench
Cat. No.			Dia.	Diameter	Length		Angle		DamparTM	Eia			/3
Cat. No.	R	L	DMIN	DCON	LF	WF	GAMF	Cat. No.	Group No.	Fig		(N·m	
									140.				(For Torx Holes)
SDB32-SDUC R/L11T3-40			40	32	25	22	-2°	DC□□11T3	1	1	BFTX0409N	3.4	TRX15
SDB40-SDUC R/L11T3-50			50	40	25	27	0°	рсппи	2	1	BF I XU4U9IN	3.4	IRAIS
2011 1 1 1 2 1 1 1 1 1 1 1 1 1 1 1 1 1 1		Ť.		1 1 (1)			6.1.	147. 11.11		÷.	1 1		(A.D.)

Right-handed (R) tool holders are compatible with left-handed (L) or neutral (N) inserts. Left-handed (L) tool holders are compatible with right-handed (R) or neutral (N) inserts. *Refer to Smart Damper™ body Group Nos. on P3 for applicable Smart Damper™ bodies.



Internal Boring Screw-on, Internal Coolant Supply

Index	kable Heads (For Posi			,								Parts	Dime	ensions (mm)
	Cat. No.	Sto	L	Dia.	II JIAMETER	Longui	Cutting Edge Distance	Rake Angle GAMF	Applicable Inserts Cat. No.	DomporTM		Flat Insert S	(N·m	Wrench (For Torx Holes)
	32-SDQC R/L11T3-40			40	32	32	22	-2°	DC□□11T3	1	1	BFTX0409N	2.4	TRX15
SDB4	40-SDQC R/L11T3-50			50	40	32	27	0°	роппи	2	1	DF I AU4U9IN	3.4	IUVIO

Right-handed (R) tool holders are compatible with left-handed (L) or neutral (N) inserts. Left-handed (L) tool holders are compatible with right-handed (R) or neutral (N) inserts. *Refer to Smart Damper™ body Group Nos. on P3 for applicable Smart Damper™ bodies.

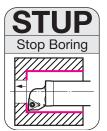


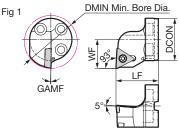






Internal Boring Screw-on, Internal Coolant Supply





indexable Heads (For Posi			,								Parts	Dime	ensions (mm)
	Sto	ock	Min. Bore	Diameter	Overall	Cutting Edge	Rake	Applicable Inserts	Smart		Flat Insert S	crew	Wrench
			Dia.	Diameter	Length		Angle		DomporTM	F:			
Cat. No.	R	L	DMIN	DCON	LF	WF	GAMF	Cat. No.	Group No.	Fig		(N·m	(For Torx Holes)
SDB32-STUP R/L1103-40			40	32	25	22	-2°	TDDD1100	1	1	DETYONOTH	0.0	TDV10
SDB40-STUP R/L1103-50			50	40	25	27	0°	TP□□1103	2	1	BFTX0307N	2.0	TRX10
SDB32-STUP R/L1604-40			40	32	32	22	-2°	TP□□1604	1	1	BFTX0409N	3.4	TRX15
SDB40-STUP R/L1604-50			50	40	32	27	0°	17001604	2	1	BF1XU4U9IN	3.4	IHAIS

Right-handed (R) tool holders are compatible with left-handed (L) or neutral (N) inserts. Left-handed (L) tool holders are compatible with right-handed (R) or neutral (N) inserts. *Refer to Smart Damper™ body Group Nos. on P3 for applicable Smart Damper™ bodies.











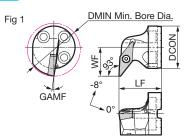
Internal Boring Screw-on, Internal Coolant Supply

Internal Boring

Screw-on, Internal Coolant Supply

Dorto





Indexable Heads (For Positive Inserts)

Indexable Heads (For Posi											Parts	Dime	ensions (mm)
	Sto	ock	Min. Bore	D:	Overall	Cutting Edge	Rake	Applicable Inserts	Smart		Flat Insert S	crew	Wrench
Cat. No.			Dia.	Diameter	Length		Angle		DamperTM	Fig		_	
Oat. No.	R	L	DMIN	DCON	LF	WF	GAMF	Cat. No.	Group No.	1 19		(N·m)	
									110.				(For Torx Holes)
SDB32-SVUB R/L1604-40			40	32	32	22	(-7.5°)	VB□□1604	1	1	BFTX03508N	2.0	TRX10
SDB40-SVUB R/L1604-50			50	40	32	27	(-7.5°)	VDUU1604	2	1	DE I VOSSOBIA	2.0	INAIU

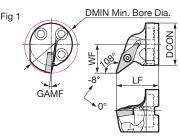
Right-handed (R) tool holders are compatible with left-handed (L) or neutral (N) inserts. Left-handed (L) tool holders are compatible with right-handed (R) or neutral (N) inserts. *Refer to Smart Damper™ body Group Nos. on P3 for applicable Smart Damper™ bodies.











Indovable Heads (For Desitive Incerts)

indexable neads (For Posi			,								Paris	Dime	ensions (mm)
	Sto	ock	Min. Bore	D:	Overall	Cutting Edge	Rake	Applicable Inserts	Smart		Flat Insert S	Screw	Wrench
Cat. No.			Dia.	Diameter	Length		Angle		Damper™	Fig		~	
out. No.	R	L	DMIN	DCON	LF	WF	GAMF	Cat. No.	Group No.	' '9		(N·m)	(For Torx Holes)
SDB32-SVQB R/L1604-40			40	32	32	22	(-6.5°)		1	1			(
SDB40-SVQB R/L1604-50	•		50	40	32	27	(-6.5°)	VB□□1604	2	1	BFTX03508N	1 2.0	TRX10

Right-handed (R) tool holders are compatible with left-handed (L) or neutral (N) inserts. Left-handed (L) tool holders are compatible with right-handed (R) or neutral (N) inserts. *Refer to Smart Damper™ body Group Nos. on P3 for applicable Smart Damper™ bodies.

*Smart Damper™ is a registered trademark of BIG DAISHOWA Co., Ltd. Refer to the chapter on "Indexable Inserts" in the General Catalogue for applicable inserts.

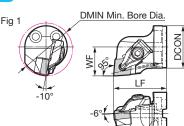
● mark: Standard stocked item Blank: Made-to-order item (N·m) Recommended Tightening Torque (N·m)











Internal Boring Internal Coolant Supply Double Clamp

• Feed direction of applicable inserts differs for DCLN Type according to machining application.

For Internal Boring

Right-handed (R) tool holders are compatible with left-handed (L) or neutral (N) inserts. Left-handed (L) tool holders are compatible with right-handed (R) or neutral (N) inserts. For Facing

Right-handed (R) tool holders are compatible with right-handed (R) or neutral (N) inserts. Left-handed (L) tool holders are compatible with reft-handed (L) or neutral (N) inserts.

Indexable Heads (For Negative Inserts)

Parts

Dimensions (mm)

	Sto	ノしN	Min. Bore	Diameter	Overall	Cutting Edge	Applicable Inserts	Smart		Clamp 9	Set	Shim		Top Hex Wrench	Bottom Hex Wrench
Cat. No.	R	L	Dia.	DCON	Length	Distance	Cat. No.	Damper™ Group No.	Fig		(N·m			(For Hex Socket)	(For Hex Socket)
SDB32-DCLN R/L1204-40	•		40	32	40	22	CNDD1004	1	1	SCP-2	E 0	CNIC1004D	DETVOACON	111040	111005
SDB40-DCLN R/L1204-50			50	40	40	27	CN□□1204	2	1	3CP-2	5.0	CNS1204B	BFTX0409N	LH040	LH025

^{*}Refer to Smart Damper™ body Group Nos. on P3 for applicable Smart Damper™ bodies.

Clamp Set Parts **I**♥ P8



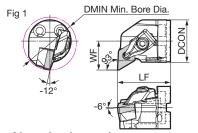






Internal Boring Internal Coolant Supply Double Clamp





Indexable Heads (For Negative Inserts)

- 1	ח	_	м	-
- 1	_	$\boldsymbol{\sim}$		-

Dimensions (mm)

11100100101100000 (1 01 1105	900		,	0. 10,										Dillic	311310113 (111111)
	Sto	ル	Min. Bore	Diameter	Overall	Cutting Edge	Applicable Inserts	Smart		Clamp 9	Set	Shim	Shim Screw	Top Hex Wrench	Bottom Hex Wrench
Cat. No.	R	ı	Dia.	DCON	Length	Distance	Cat. No.	Damper™ Group No.	Fig		(N·m)			(For Hex Socket)	(For Hex Socket)
SDB32-DDUN R/L1504-40		•	40	32	40	22	DN□□1504	1	1	SCP-2	5.0	DNS1504B	BFTX0409N	L H040	LH025
SDB40-DDUN R/L1504-50			50	40	40	27	DNUL 1304	2	1	30F-2	5.0	DINO 1304B	DF1AU4U9IN	LHU40	LHUZS

Right-handed (R) tool holders are compatible with left-handed (L) or neutral (N) inserts. Left-handed (L) tool holders are compatible with right-handed (R) or neutral (N) inserts. *Refer to Smart Damper™ body Group Nos. on P3 for applicable Smart Damper™ bodies.

Internal Boring

Internal Coolant Supply Double Clamp



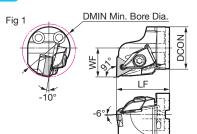


Stop Boring









Indexable Heads (For Negative Inserts)

Parts

Dimensions (mm)

	9~-			0. 10)										Dillic	311310113 (111111)
	Sto	ル	Min. Bore	Diameter	Overall	Cutting Edae	Applicable Inserts	Smart		Clamp	Set	Shim	Shim Screw	Top Hex Wrench	Bottom Hex Wrench
Cat. No.	R	ı	Dia.	DCON	Lengtn	Distance	Cat. No.	Damper™ Group No.	Fig		(N·m			(For Hex Socket)	(For Hex Socket)
SDB32-DTFN R/L1604-40			40	32	40	22	TN□□1604	1	1	SCP-1	5 0	TNS1604B	BFTX0307N	1 4040	LH025
SDB40-DTFN R/L1604-50			50	40	40	27	11111111014	2	1	SUF-I	5.0	11NO10U4B	DE IVOSO/IN	LH040	LHU25

Right-handed (R) tool holders are compatible with left-handed (L) or neutral (N) inserts. Left-handed (L) tool holders are compatible with right-handed (R) or neutral (N) inserts.


Clamp Set Parts P8

Clamp Set Parts P8

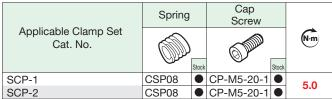
^{*}Refer to Smart Damper™ body Group Nos. on P3 for applicable Smart Damper™ bodies.

^{*}Smart Damper™ is a registered trademark of BIG DAISHOWA Co., Ltd. Refer to the chapter on "Indexable Inserts" in the General Catalogue for applicable inserts.

■ Application Examples



■ Clamp Set Parts



CP-M5-20-1 can also be fastened from the other end of the screw.

*Smart Damper™ is a registered trademark of BIG DAISHOWA Co., Ltd.

● mark: Standard stocked item Recommended Tightening Torque (N·m)

Sumitomo Electric Cutting Tools Official Apps for iOS/Android



Cutting calculation App

SumiTool Calculator









Grade & chipbreaker comparison App

SumiTool Converter











- Very hot or lengthy chips may be discharged while the machine is in operation. Therefore, machine guards, safety goggles or other protective covers must be used. Fire safety precautions must also be considered.
- Please handle with care as this product has sharp edges.
 Improper cutting conditions or mis-handling of the tool may result in breakages or projectiles. Therefore, please use the tool within its recommended conditions.
- When using non-water soluble cutting oil, precautions against fire must be taken and please ensure that a fire extinguisher is placed near the machine.

Sumitomo Electric Industries, Ltd.

Hardmetal Division

Global Marketing Department: 1-1-1, Koyakita, Itami, Hyogo 664-0016, Japan https://www.sumitool.com/global