

Global Support, Global Solutions.

Solid CBN

Coated BNC8115/SUMIBORON BNS8125

From Roughing to Finishing of Cast Iron, Exotic Alloy Cast Iron, and Hardened Steel



Lineup of 12 items

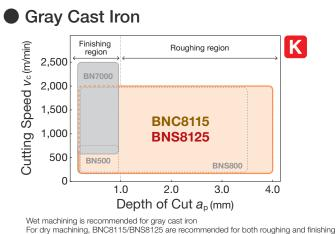
SUMITOMO ELECTRIC GROUP

PMKNSH

Coated SUMIBORON SUMIBORON BIOCOST 15/BIOSS125 From Roughing to Finishing of Cast Iron, Exotic Alloy Cast Iron, and Hardened Steel

(Hard-to-cut)

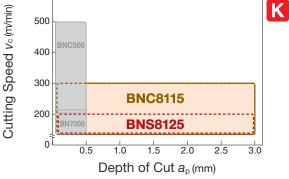
Application Range



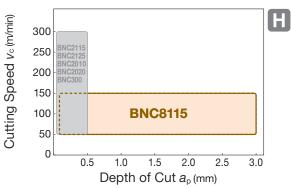


100% Solid CBN Structure





Hardened Steel



Choosing Between BNC8115 and BNS8125 (Cast Iron/Hardened Steel)

١	Work Material		Coated SUMIBORON BNC8115		SUMIBORON BNS8125 Turning Milling		SUMIBORON BN7000	Coated SUMIBORON BNC500		Coated SUMIBORON BNC2125	
	Grey Cast Iron	0	Best	0	Best Economical	0	Depth of Cut 1.0mm or below High-speed Finishing		_		_
K	Ductile Cast Iron	0	Depth of Cut 0.5mm or above	0	Interrupted Machining	0	Depth of Cut 0.5mm or below Low-speed machining	0	Depth of Cut 0.5mm or below		_
н	Hardened Steel	0	Depth of Cut 0.5mm or above		-		-		-	0	Depth of Cut 0.5mm or below High-speed Machining

: Recommendation





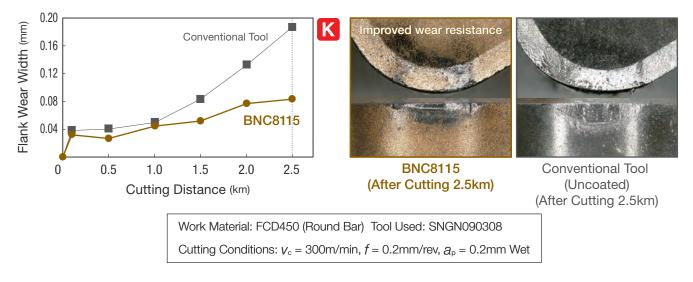
PVD coating with excellent wear resistance suppresses flank wear in machining of exotic alloy cast iron and hardened steel

Ideal for roughing and 0.5mm to 3.0mm depths of cut can also be used for roughing and finishing of grey cast iron

Gold-colored coating for improved visibility of used corners

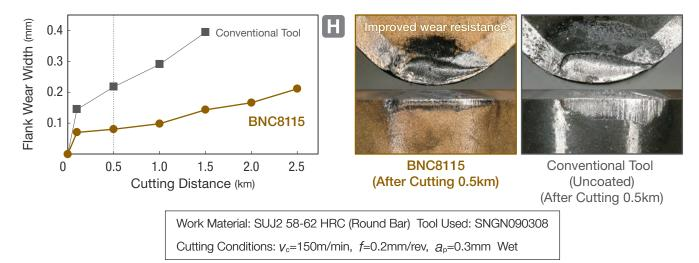
Wear Resistance (Ductile Cast Iron Machining)

Adopts a PVD coating with excellent wear resistance in ductile cast iron machining Significantly suppresses flank wear compared to conventional solid CBN



Wear Resistance (Hardened Steel Machining)

The use of PVD coating with excellent wear resistance on a high-strength solid CBN substrate realises high fracture resistance and wear resistance even in hardened steel machining



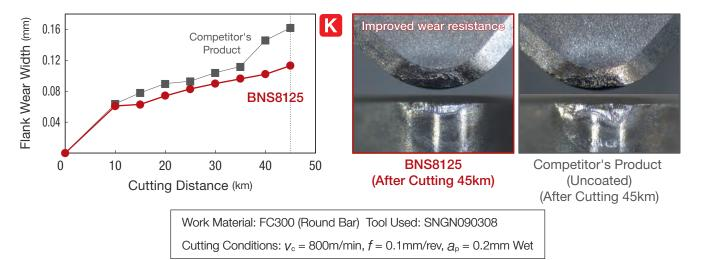




Optimising the particle size distribution of the CBN particles has resulted in improved chipping resistance and longer life while maintaining wear resistance during grey cast iron machining

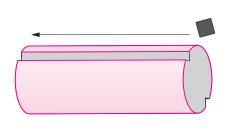
Wear Resistance (Grey Cast Iron Machining)


Optimised grain size distribution of CBN particles Realises excellent wear resistance in high-efficiency grey cast iron machining




Fracture Resistance (Ductile Cast Iron Machining)

Use of high-strength solid CBN substrate improves fracture resistance Suppresses chipping to realise longer tool life





BNS8125 (After Cutting 9.0km)



Conventional Tool (Uncoated) (After Cutting 9.0km)

Work Material: FCD450 (Round Bar with 2 V-grooves) Tool Used: SNGN120408 Cutting Conditions: $v_c = 200$ m/min, f = 0.2mm/rev, $a_p = 0.5$ mm Wet

Stock Items

Solid Insert / Negative (With Hole)

		Stock Dimensions (m		Di	mensio	ns (mn	1)
Appearance	Cat. No.	BNC8115	BNS8125	Inscribed Circle Thickness 12.7 4.76	Hole Dia.	Nose Radius	
	CNGA 120408 🐠			12.7	1 76	5.16	0.8
	120412 💯		• • • • • • • • • • • • • • • • • • • •	4.70		1.2	
	SNGA 120408 💯			12.7	4.76	5.16	0.8
	120412 💯			12.1			1.2
	TNGA 160408 🔊		9.525	4.76	3.81	0.8	
	160412 🔊			9.525	4.70		1.2

Solid Insert / Negative (Dimple Lock)

		Stock Dimensions (mr			ns (mm	ו)	
Appearance	Cat. No.	BNC8115	BNS8125	Inscribed Circle	Thicknose	Hole Dia.	Nose Radius
	CNGX 120412			12.7	4.76	_	1.2
	120416			12.7			1.6
			[
	SNGX 120412			12.7	4.76		1.2
	120416			12.1	4.70		1.6

For the above products, use Tool Holder for Solid SUMIBORON XCLN Type/XSBN Type (Dimple Lock).

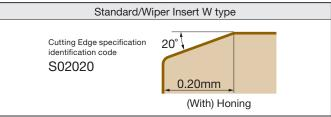
Solid Insert / Negative (Without Hole)

			ock	Dimensions (mm)			
Appearance			BNS8125	Inscribed Circle	Thickness	Hole Dia.	Nose Radius
	CNGN 090308		٠	9.525	3.18	_	0.8
	090312		•				1.2
	CNGN 120408	•	•	107	4 70		0.8
•	120412			12.7	4.76		1.2
	120416						1.6
	DNGN 110308 110312			9.525	3.18	_	0.8
	110312	-					1.2
	RNGN 090300			9.525	3.18	_	—
	RNGN 120300			12.7	3.18	—	—
	RNGN 120400			12.7	4.76	—	—
Wiper	SNEN 090308W*	•		9.525	3.18		0.8
	SNGN 090308* 090312*	•	•	9.525	3.18	_	0.8
	SNGN 120308 120312	•	•	12.7	3.18	_	0.8
	SNGN 120408 120412	•	•	12.7	4.76		0.8 1.2
	120416 120420	•	•	12.7	4.70		1.6 2.0
	TNGN 110308 110312	•	•	6.35	3.18	_	0.8 1.2
	TNGN 160408						0.8
	160412			9.525	4.76	_	1.2
	160416	•	٠	0.020			1.6
	160420		•				2.0


* Can be used with SUMIBORON Cutter for High-speed Cast Iron Machining RM type. -W: Wiper Insert

Cutting Edge Specification

BNC8115



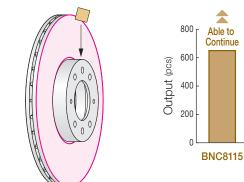
BNS8125

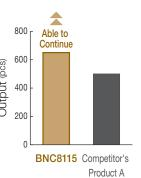


Application Examples of BNC8115

FC250 Brake Disc


High fracture resistance suppresses flaking, achieving 1.3x or longer tool life compared with competitor's CBN







BNC8115



K

H

Turning

Turning

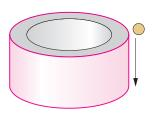
Competitor's CBN A After machining 650 pcs After machining 500 pcs

Tool Used: SNGN120416 (BNC8115)

Cutting Conditions: $v_c=250$ m/min, f=0.4 mm/rev, $a_c=2.5$ m Wet

SNCM (Heat-treated) Large Bearing

High-wear resistance coating suppresses flank wear, achieving twice or longer tool life compared with competitor's CBN





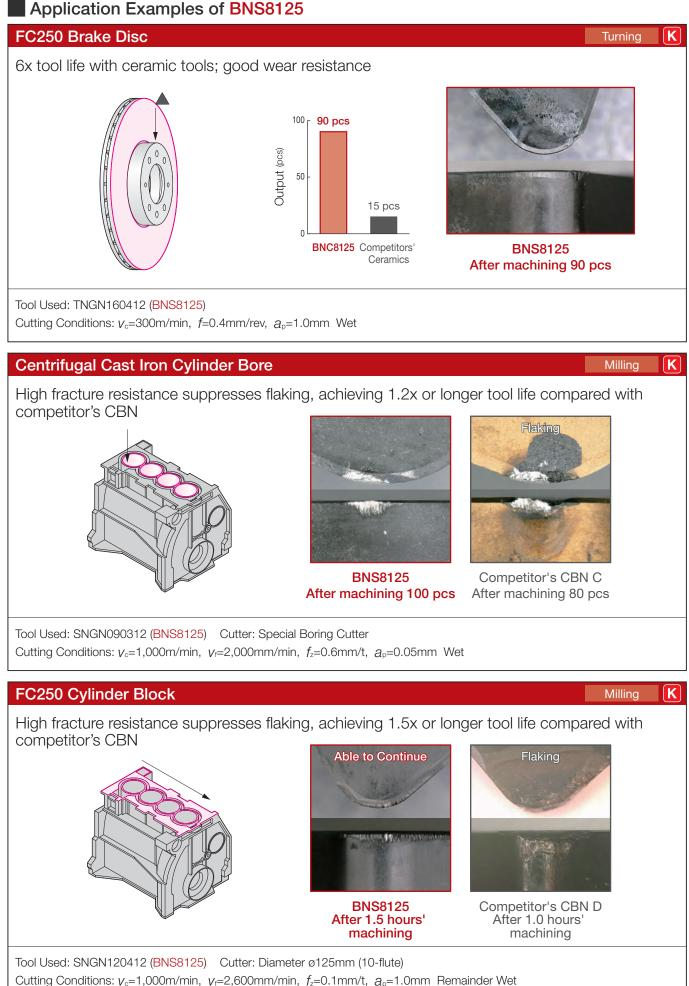
BNC8115 After 2 passes



Competitor's CBN B After 1 pass

Tool Used: RNGN120400 (BNC8115) Cutting Conditions: v_c =150m/min, f=0.3mm/rev, a_p =2.5mm Wet

Application Examples of BNS8125



Recommended Cutting Conditions (Turning)

Cast Iron

Work Material	Grade		Cutting Conditions	Min Optimum - Max.		
Work Wateria		Depth of Cut a_p (mm)	Feed Rate <i>f</i> (mm/rev)	Cutting Speed V_{c} (m/min)		
Grey Cast Iron	BNC8115 / BNS8125	≤ 4.0	0.10 - 0.50 - 1.00	200 - 1,000 - 2,000		
Ductile Cost Iron	BNC8115	≤ 3.0	0.10 - 0.30 - 0.50	80 - 160 - 300		
Ductile Cast Iron	BNS8125	≤ 3.0	0.10 - 0.30 - 0.50	80 - 120 - 200		

Coolant: Dry/Wet

Η

Κ

Hardened Steel

	Work Material	Grade		Cutting Conditions Min Optimum -		
	WOR Material		Depth of Cut a_p (mm)	Feed Rate <i>f</i> (mm/rev)	Cutting Speed V_{c} (m/min)	
	Hardened Steel	BNC8115	≤ 3 .0	0.10 - 0.25 - 0.40	50 - 100 - 150	

Coolant: Wet

K

Recommended Cutting Conditions (Milling)

Cast Iron

Work Material	Grade		Cutting Conditions	Min Optimum - Max.	
WOIK Material		Depth of Cut a_p (mm)	Feed Rate <i>f</i> (mm/rev)	Cutting Speed V_{c} (m/min)	
Grey Cast Iron	BNC8115 / BNS8125	≤ 4.0	0.10 - 0.50 - 1.00	800 - 1,400 - 2,000	

Coolant: Dry

 Very hot or lengthy chips may be discharged while the machine is in operation. Therefore, machine guards, safety goggles or other protective covers must be used. Fire safety precautions must also be considered.

< SAFETY NOTES > -

 Please handle with care as this product has sharp edges.
Improper cutting conditions or mis-handling of the tool may result in breakages or projectiles. Therefore, please use the tool within its recommended conditions.

 When using non-water soluble cutting oil, precautions against fire must be taken and please ensure that a fire extinguisher is placed near the machine.

Sumitomo Electric Industries, Ltd.

Hardmetal Division

Global Marketing Department : 1-1-1, Koyakita, Itami, Hyogo 664-0016, Japan Tel: +81-72-772-4535 Fax: +81-72-771-0088 https://www.sumitool.com/global